# School Quality Survey for Parents: Oak Grove Middle School

Results

2021-2022 School Year





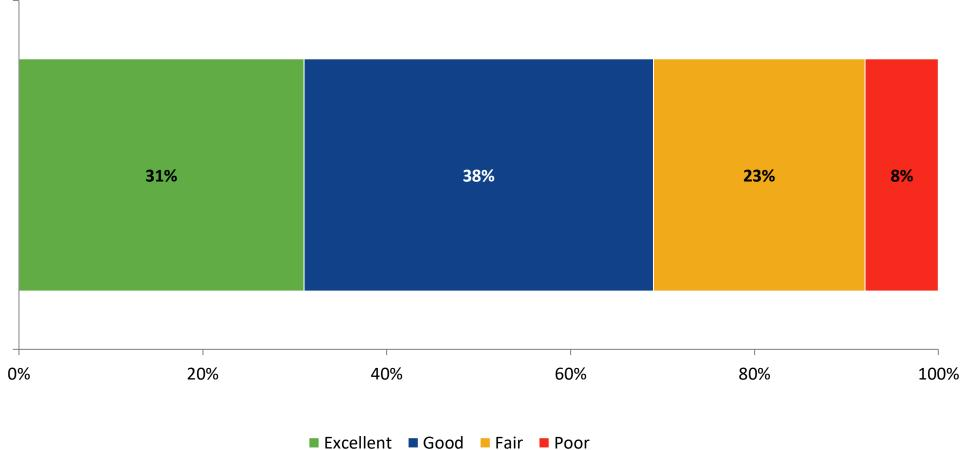
# Participation

Responding Group	Number of Invitations Delivered (NMax)	Number of Responses (N)	Response Rate	Public Access Link Responses	Total Responses
Parents		31		17	48



# **Overall Quality**

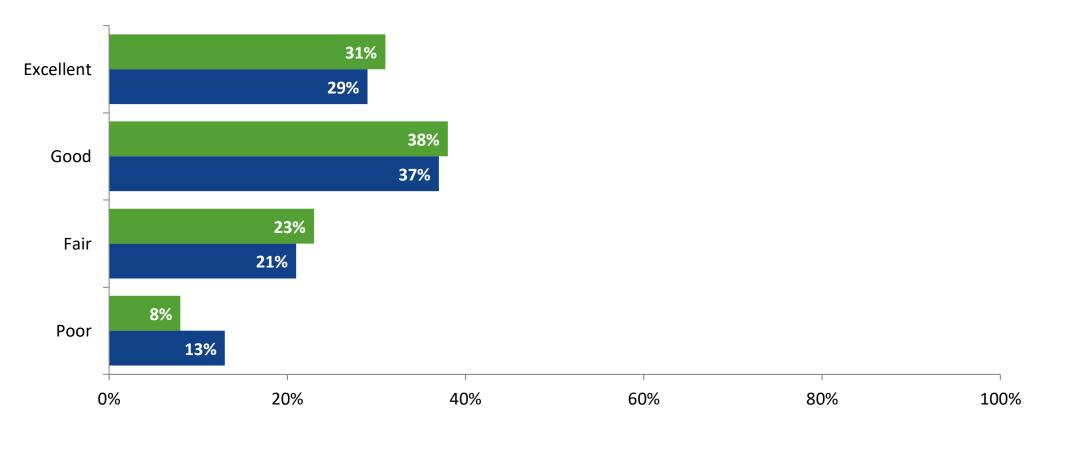
How would you rate the overall quality of your child's school? (N=48)





### **Overall Quality: Comparison Over Time**

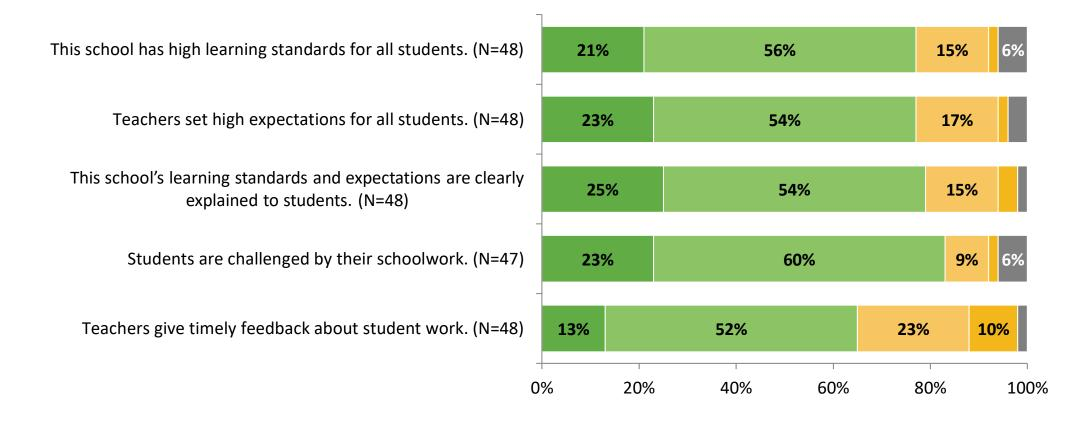
How would you rate the overall quality of your child's school?



■ 2021-2022 (N=48) ■ 2020-2021 (N=70)

# **Academic Support**

How strongly do you agree or disagree with the following statements?

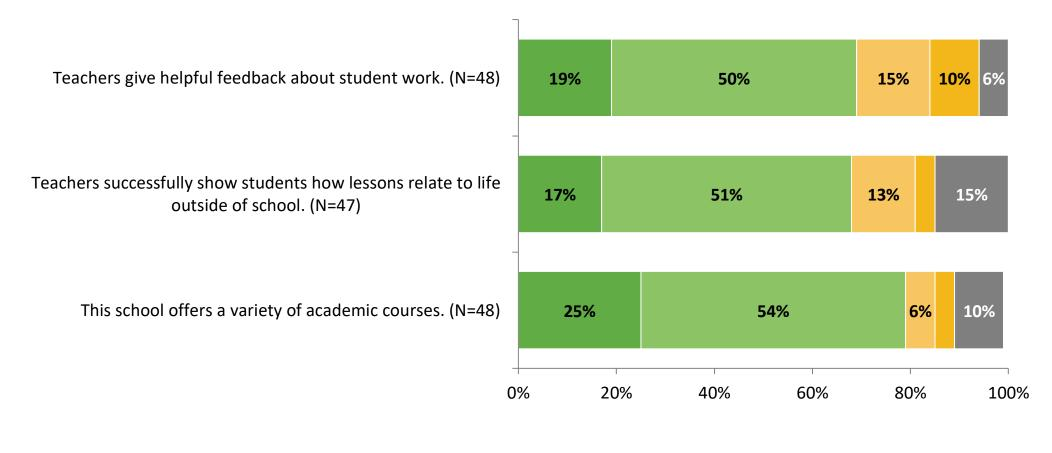


Strongly Agree Agree Disagree Strongly Disagree Don't Know



# **Academic Support (Continued)**

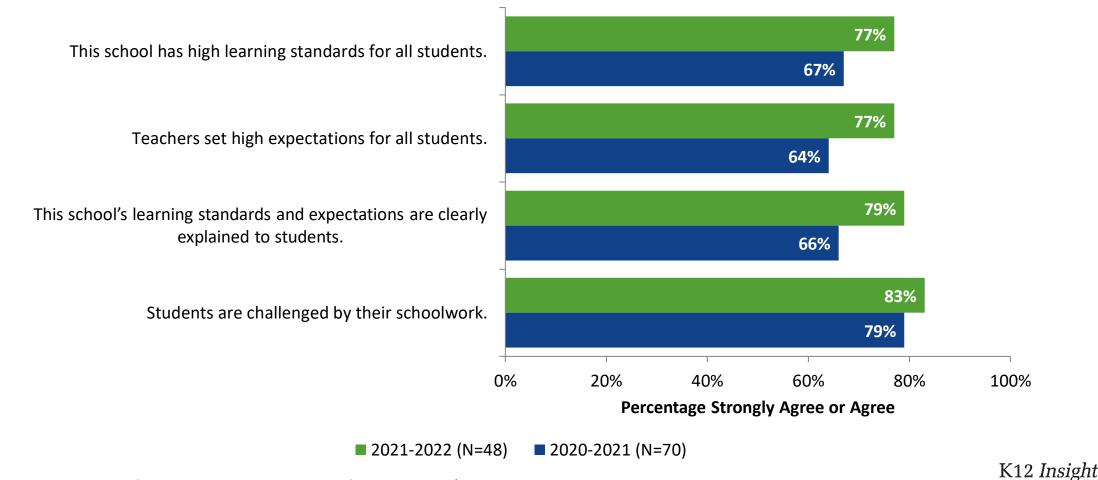
How strongly do you agree or disagree with the following statements?





### **Academic Support: Comparison Over Time**

How strongly do you agree or disagree with the following statements?

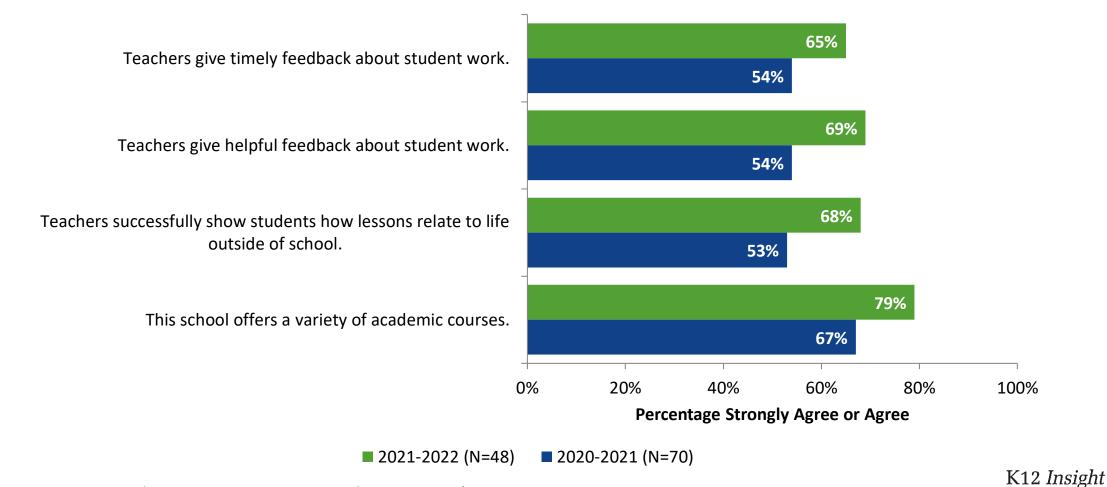


Answer options: Strongly Agree, Agree, Disagree, Strongly DIsagree, Don't Know

7

### Academic Support: Comparison Over Time (Continued)

How strongly do you agree or disagree with the following statements?



© 2022

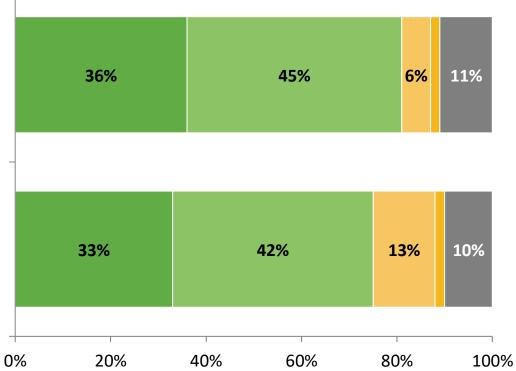
<sup>8</sup> Answer options: Strongly Agree, Agree, Disagree, Strongly DIsagree, Don't Know

### **Student Support**

How strongly do you agree or disagree with the following statements?

## There is a teacher, counselor, or other staff member to whom a student can go for help with a school problem. (N=47)

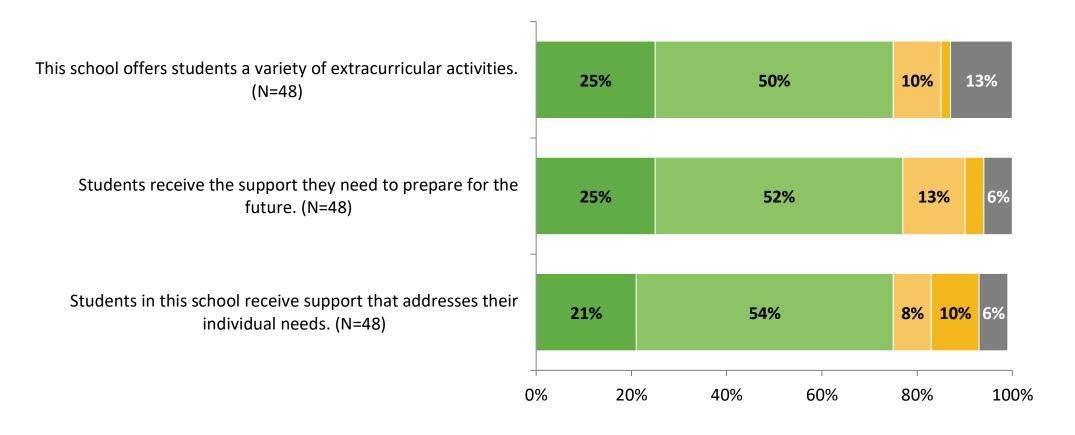
There is a teacher, counselor, or other staff member to whom a student can go for help with a personal problem. (N=48)





# **Student Support (Continued)**

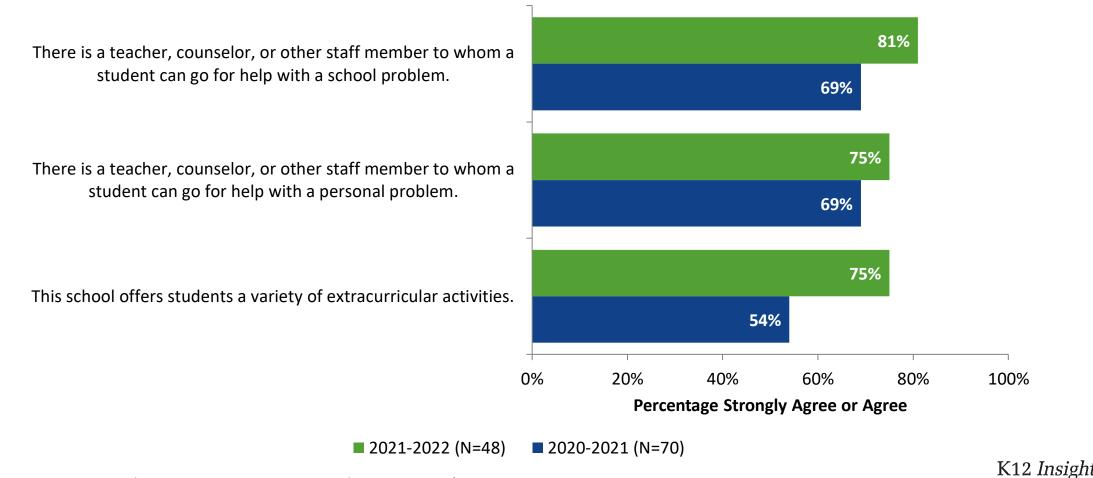
How strongly do you agree or disagree with the following statements?





#### **Student Support: Comparison Over Time**

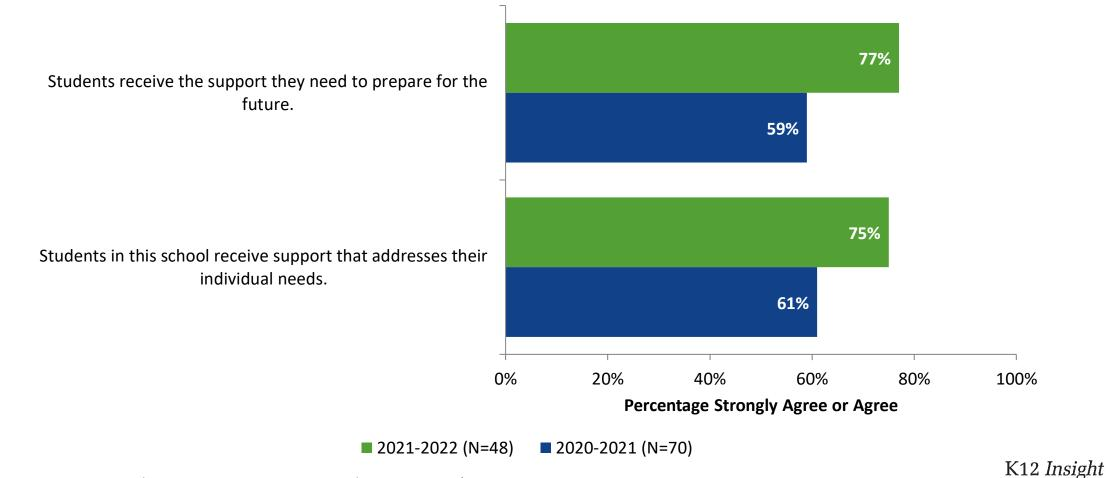
How strongly do you agree or disagree with the following statements?



<sup>11</sup> Answer options: Strongly Agree, Agree, Disagree, Strongly DIsagree, Don't Know

### **Student Support: Comparison Over Time (Continued)**

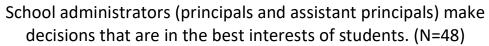
How strongly do you agree or disagree with the following statements?



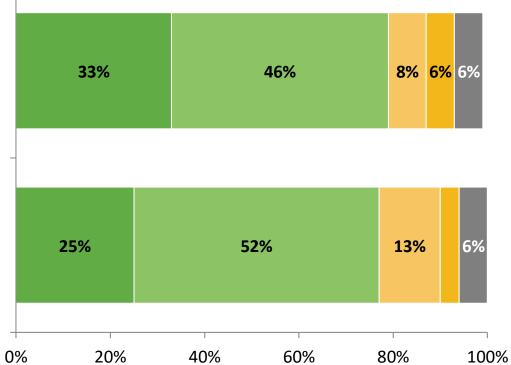
<sup>12</sup> Answer options: Strongly Agree, Agree, Disagree, Strongly DIsagree, Don't Know

# **School Leadership**

How strongly do you agree or disagree with the following statements?



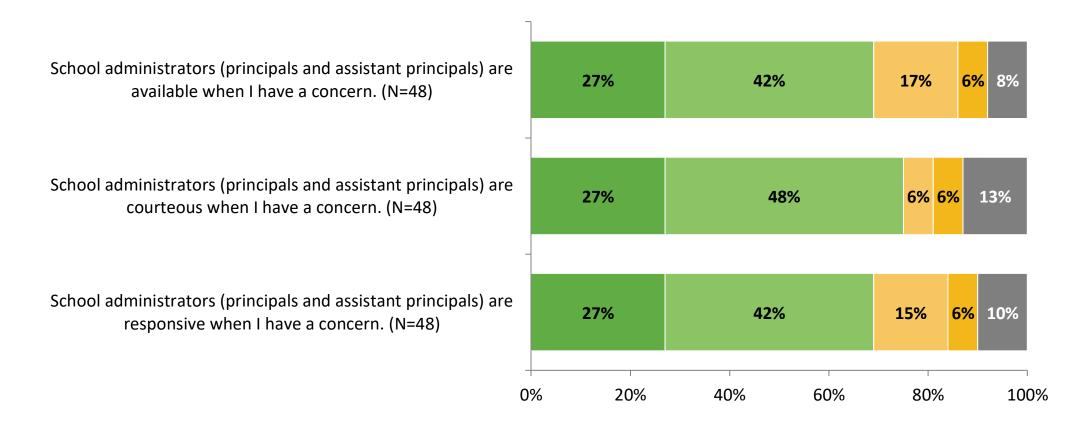
School administrators (principals and assistant principals) clearly communicate the school's mission and vision. (N=48)





# **School Leadership (Continued)**

How strongly do you agree or disagree with the following statements?



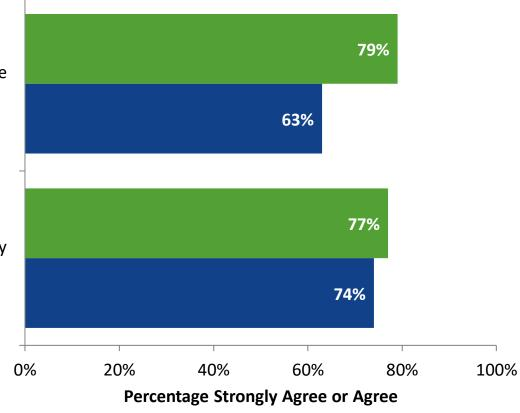


### **School Leadership: Comparison Over Time**

How strongly do you agree or disagree with the following statements?

School administrators (principals and assistant principals) make decisions that are in the best interests of students.

School administrators (principals and assistant principals) clearly communicate the school's mission and vision.



■ 2021-2022 (N=48)

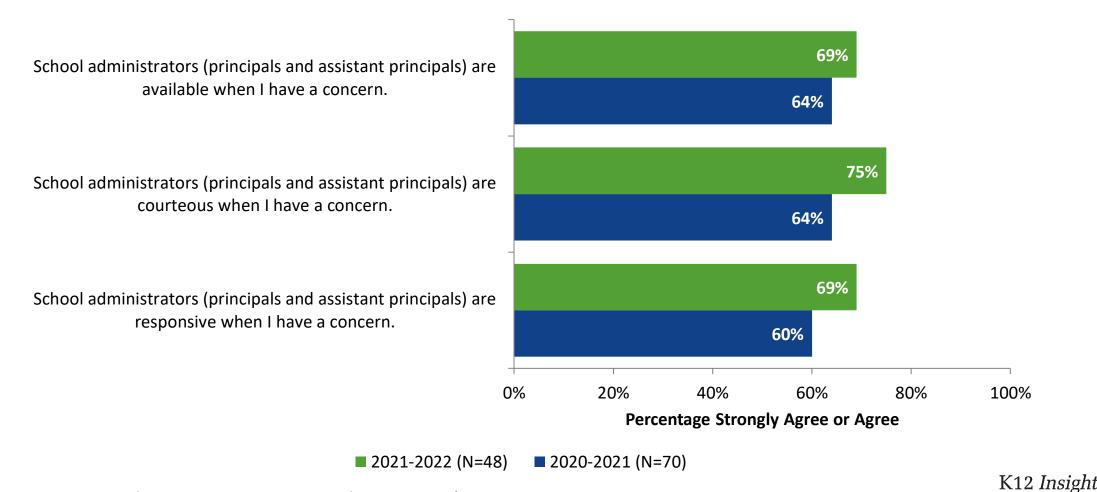
2020-2021 (N=70)



<sup>15</sup> Answer options: Strongly Agree, Agree, Disagree, Strongly DIsagree, Don't Know

### **School Leadership: Comparison Over Time (Continued)**

How strongly do you agree or disagree with the following statements?



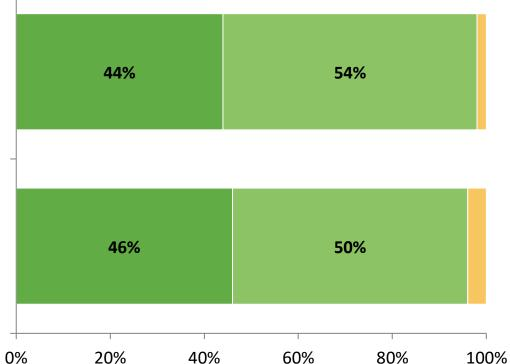
© 2022

# **Family Involvement**

How strongly do you agree or disagree with the following statements?

Families are informed about virtual and/or in-person schoolsponsored activities, such as tutoring, after-school programs, and student performances. (N=48)

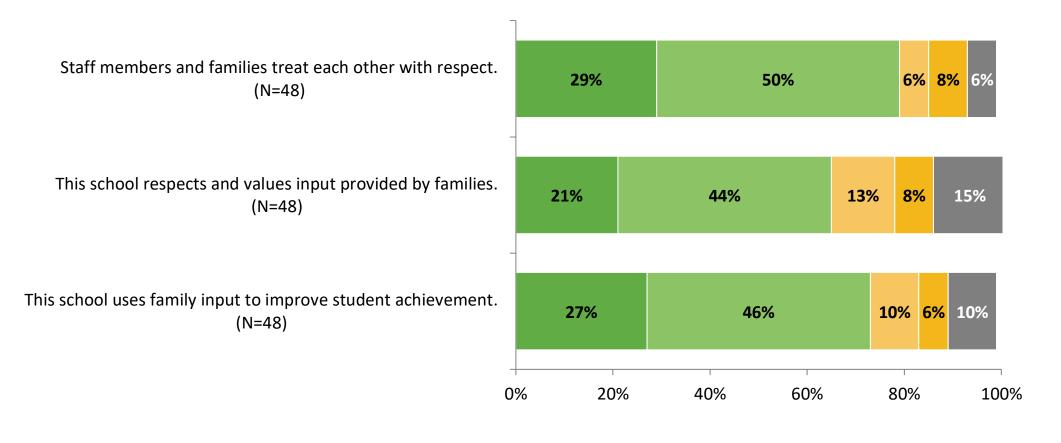
Families are encouraged to attend virtual and/or in-person school-sponsored activities, such as back-to-school night. (N=48)





# **Family Involvement (Continued)**

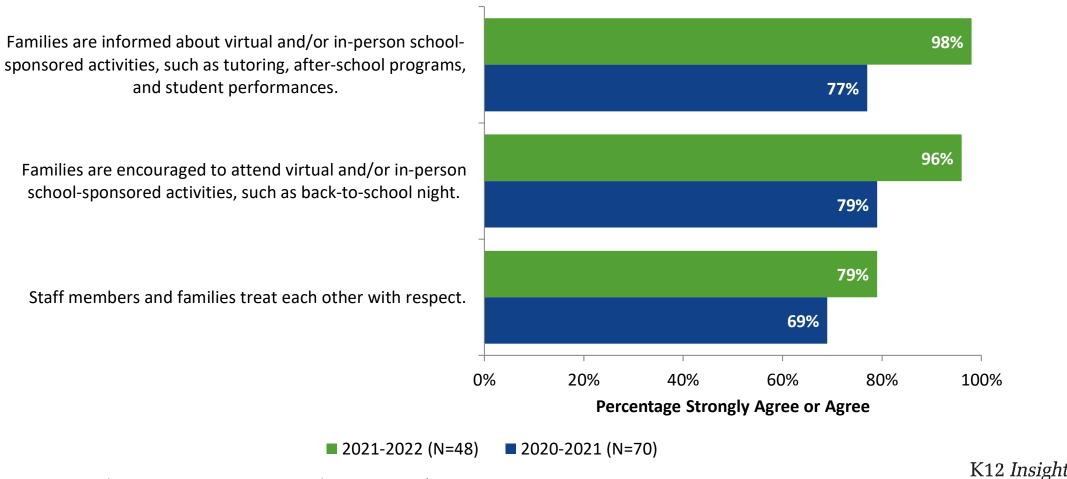
How strongly do you agree or disagree with the following statements?





#### **Family Involvement: Comparison Over Time**

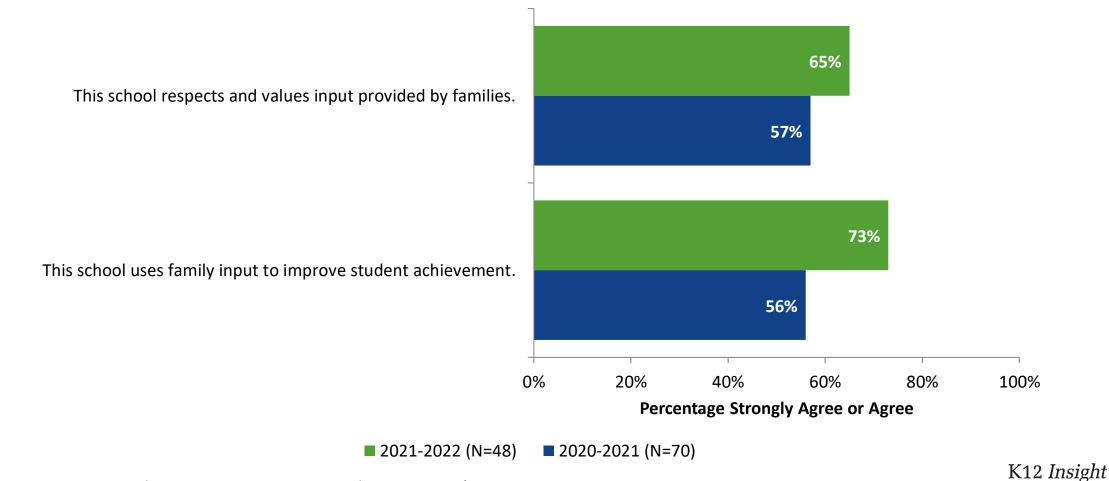
How strongly do you agree or disagree with the following statements?



<sup>19</sup> Answer options: Strongly Agree, Agree, Disagree, Strongly DIsagree, Don't Know

### Family Involvement: Comparison Over Time (Continued)

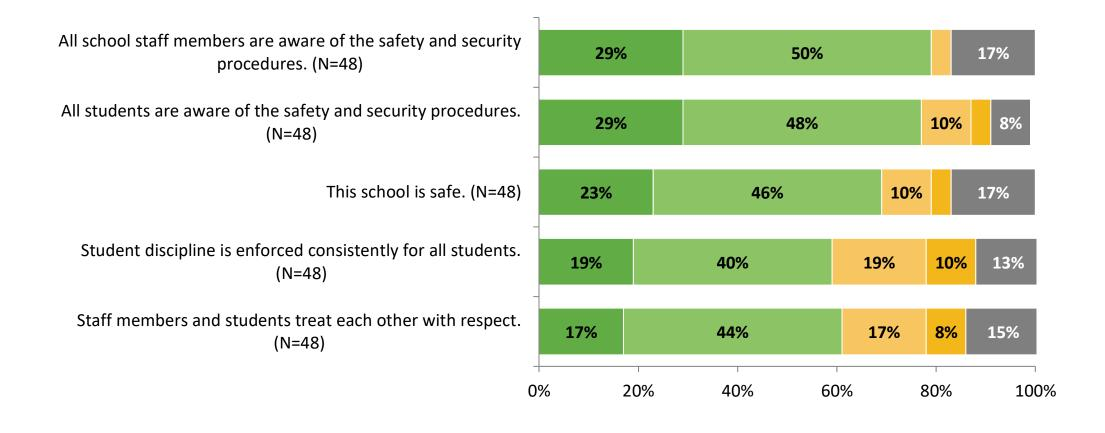
How strongly do you agree or disagree with the following statements?



<sup>20</sup> Answer options: Strongly Agree, Agree, Disagree, Strongly DIsagree, Don't Know

## **Safety and Behavior**

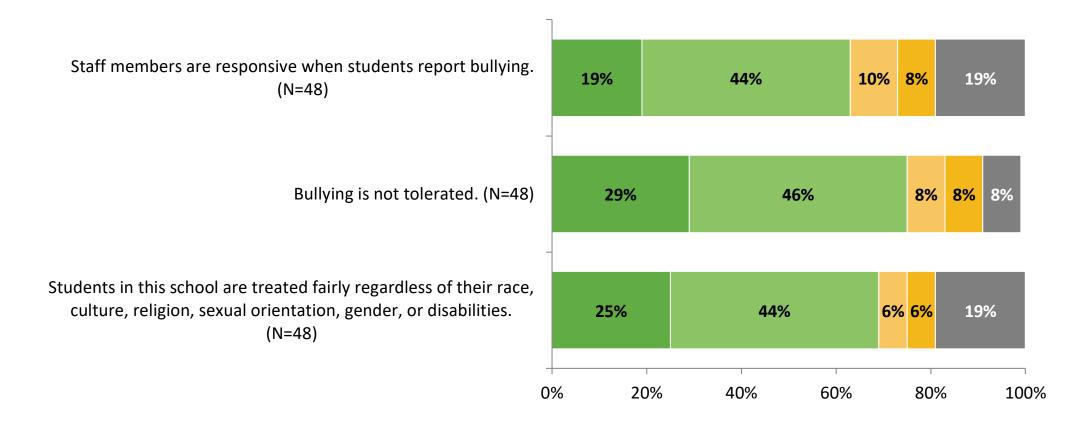
How strongly do you agree or disagree with the following statements?





# Safety and Behavior (Continued)

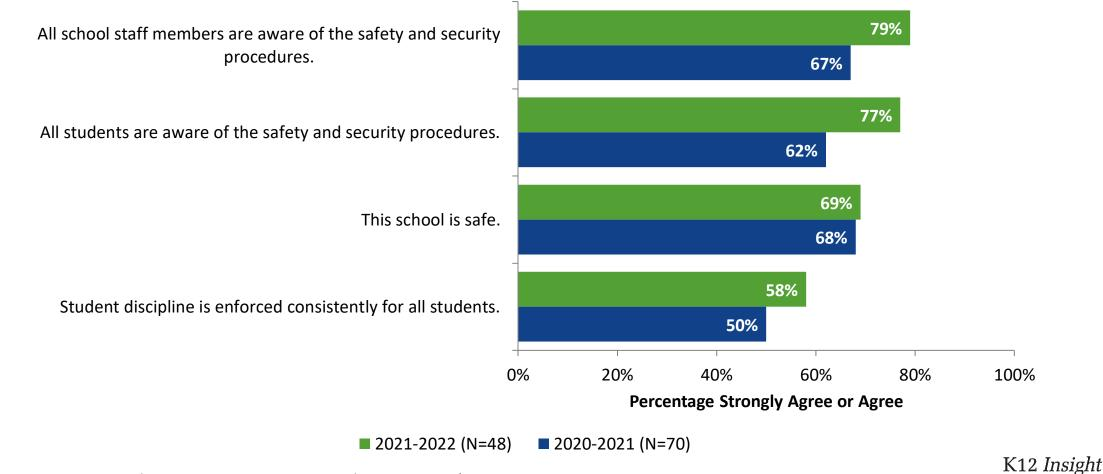
How strongly do you agree or disagree with the following statements?





#### **Safety and Behavior: Comparison Over Time**

How strongly do you agree or disagree with the following statements?

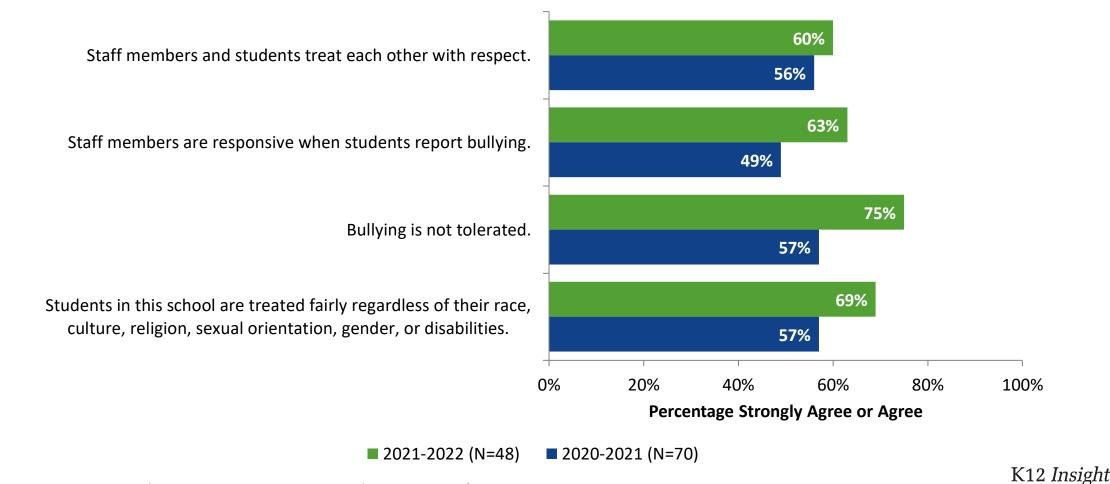


© 2022

<sup>23</sup> Answer options: Strongly Agree, Agree, Disagree, Strongly DIsagree, Don't Know

#### Safety and Behavior: Comparison Over Time (Continued)

How strongly do you agree or disagree with the following statements?



© 2022

<sup>24</sup> Answer options: Strongly Agree, Agree, Disagree, Strongly DIsagree, Don't Know

# **Highest Ranking Indicators**

Survey Item	Percentage Strongly Agree or Agree (%)	School Climate Topic
Families are informed about virtual and/or in-person school- sponsored activities, such as tutoring, after-school programs, and student performances.	98%	Family Involvement
Families are encouraged to attend virtual and/or in-person school- sponsored activities, such as back-to-school night.	96%	Family Involvement
Students are challenged by their schoolwork.	83%	Academic Support
There is a teacher, counselor, or other staff member to whom a student can go for help with a school problem.	81%	Student Support
This school's learning standards and expectations are clearly explained to students.	79%	Academic Support



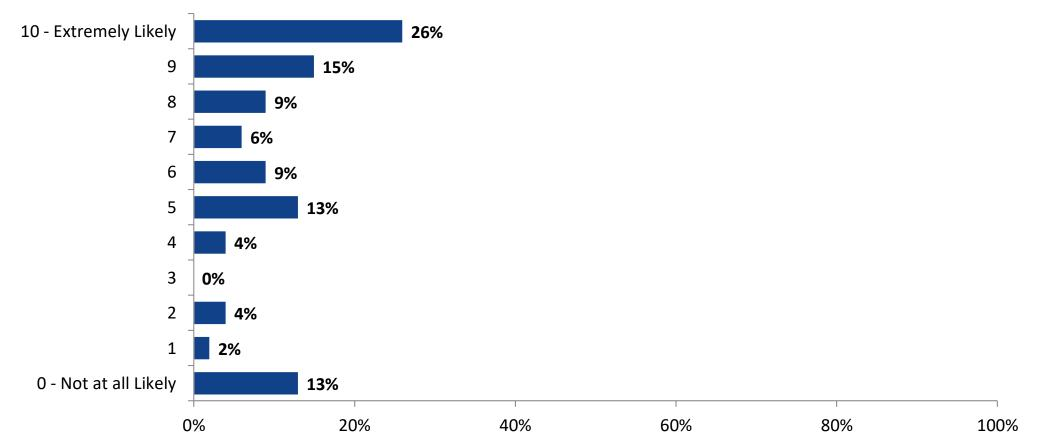
#### **Lowest Ranking Indicators**

Survey Item	Percentage Strongly Disagree or Disagree (%)	School Climate Topic
Teachers give timely feedback about student work.	33%	Academic Support
Student discipline is enforced consistently for all students.	29%	Safety and Behavior
Teachers give helpful feedback about student work.	25%	Academic Support
Staff members and students treat each other with respect.	25%	Safety and Behavior
School administrators (principals and assistant principals) are available when I have a concern.	23%	School Leadership



#### **Net Promoter Score - School**

How likely are you to recommend your child's school to a family member or friend? (N=47)



K12 Insight

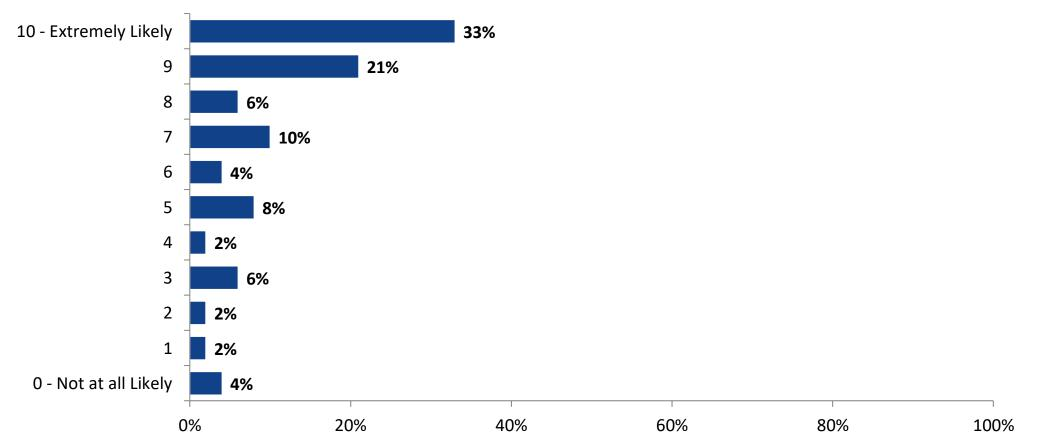
© 2022

Note: The Net Promoter Score (NPS) serves as a proxy for public confidence in the district. It is calculated by subtracting the percentage of detractors (0-6) from promoter (9-10) which gives a value between -100 to 100. A positive score means there are more people promoting the district than detracting from it. Passives (7-8) represent individuals who do not have an unequivocal opinion about their school or district.

27

#### **Net Promoter Score - District**

How likely are you to recommend Pinellas County Schools to a family member or friend? (N=48)



K12 Insight

© 2022

Note: The Net Promoter Score (NPS) serves as a proxy for public confidence in the district. It is calculated by subtracting the percentage of detractors (0-6) from promoter (9-10) which gives a value between -100 to 100. A positive score means there are more people promoting the district than detracting from it. Passives (7-8) represent individuals who do not have an unequivocal opinion about their school or district.

28

#### Grade

Please select your child's grade. (N=45)

Response	Count (N)	Percentage (%)
Pre-K	1	2%
Kindergarten	0	0%
Grade 1	0	0%
Grade 2	0	0%
Grade 3	0	0%
Grade 4	0	0%



# **Grade (Continued)**

Please select your child's grade. (N=45)

Response	Count (N)	Percentage (%)
Grade 5	0	0%
Grade 6	13	29%
Grade 7	15	33%
Grade 8	16	36%



# **Grade (Continued)**

Please select your child's grade. (N=45)

Response	Count (N)	Percentage (%)
Grade 9	0	0%
Grade 10	0	0%
Grade 11	0	0%
Grade 12	0	0%





Follow us on Twitter: @k12insight

www.k12insight.com